

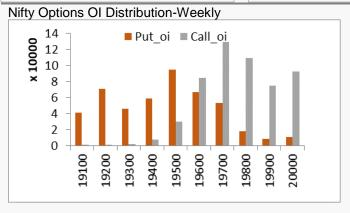
# **Daily Derivative Report**

29th Sept 2023

Nifty Futures V	iew
Nifty Active Futures	19637.00
Nifty Active Futures OI	96,95,000
Change in OI	2896150
Premium / Discount	114.00
Inference	Short Build up

Volatility							
India VIX Index	12.82						
Nifty ATM Call IV	13.23						
Nifty ATM Put IV	10.18						
PCR Index Options	0.98						
PCR F&O Total	0.90						

Book Nifty Futures Vi	0147
BankNifty Futures Vi	ew
BankNifty Active Futures	44605.00
BankNifty Active Futures OI	22,03,755
Change in OI	893325
Premium / Discount	305.00
Inference	Short Build up



#### **HIGHLIGHTS:**

Nifty futures yesterday closed at 19637 on a negative note with 42.60% Increase in the open interest indicating Short Build Up.

Nifty Futures yesterday closed at a premium of 114 points compared to it's previous day premium of 113 points.

BankNifty yesterday closed at 44605 on a negative note with 68.17% Increase in open interest indicating Short Build Up..

BankNifty Futures yesterday closed at a premium of 305 points compared to its previous day premium of 332 points.

### In Yesterday Trading Session FII's

Sold Index Futures to the tune of 3893 CR,

Sold Index Option worth 2035 CR

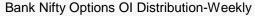
Sold Stock Futures to the tune of 7741 CR

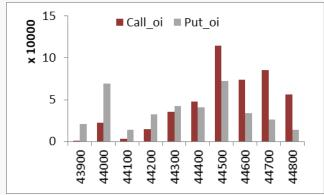
Net Sold in the derivative segment to the tune of 13574 crores.

While in Cash Segment

FII Sold 3364 CR & DII Bought 2711 CR

India VIX index is at 11.59 v/s 11.19 ATM CE IV 9.91 & PE IV 11.45





Yesterday Index options PCR is at 0.98 as compared to 1.07

Nifty Put options OI distribution shows that 19500 has highest OI concentration followed by 19200 & 19600 which may act as support for current expiry.

Nifty Call strike 19700 followed by 19800 witnessed significant OI concentration and may act as resistance for current expiry.

BankNifty Put options OI distribution shows that 44500 has highest OI concentration followed 44000 which may act as support for current expiry.

BankNifty Call strike 45000 followed by 44700 witnessed significant OI concentration and may act as resistance for current expiry.

### **SECURITIES IN BAN PERIOD:.**

### Stock Futures - Long Build

Symbol	Fut Price	% Chg	Open Interest	% Chg
CROMPTON	307.95	2.11%	12292200.00	3.74%
MANAPPURAM	149.80	1.01%	75456000.00	1.97%
MCX	2098.10	7.68%	3262800.00	0.98%
AXISBANK	1034.80	0.17%	42510000.00	0.95%

### **Stock Futures - Short Build Up**

Symbol	Fut Price	% Chg	Open Interest	% Chg
ASIANPAINT	3177.00	-4.23%	6100000.00	14.85%
KOTAKBANK	1741.95	-2.12%	32113200.00	13.50%
BHEL	127.90	-0.08%	107215500.00	11.60%
TECHM	1232.35	-4.59%	12963000.00	8.44%



## Nifty 50 Open Interest (OI) Dashboard

HIGHES	ST OPEN INTER	REST IN NIFT	ΓY 50 – STO	CKS CE & P	E
NIFTY 50	CE STRIKE	CE OI	СМР	PE Strike	PE OI
ADANIENT	2500	573000	2485.5	2500	333600
ADANIPORTS	900	1509600	829.75	800	1158400
APOLLOHOSP	5100	84625	5062.9	4700	43125
ASIANPAINT	3400	1024000	3177	3100	327000
AXISBANK	1020	961250	1034.8	1000	942500
BAJAJ-AUTO	5100	182500	5028.8	5000	86750
BAJAJFINSV	1600	731500	1547.25	1500	300500
BAJFINANCE	8000	318250	7797.9	7000	219250
BHARTIARTL	950	1142850	931.5	900	809400
BPCL	400	2982600	345.15	340	1339200
BRITANNIA	4600	163200	4541.45	4500	71600
CIPLA	1200	459550	1173.15	1200	240500
COALINDIA	300	6631800	293	280	3809400
DIVISLAB	3800	176200	3690.9	3700	77200
DRREDDY	5600	136000	5468.5	5000	41875
EICHERMOT	3500	352100	3465.15	3400	105875
GRASIM	2000	342475	1922.35	1800	133475
HCLTECH	1300	1240400	1241.3	1200	571200
HDFCBANK	1600	7550400	1533.15	1500	2672450
HDFCLIFE	650	574200	637.5	640	465300
HEROMOTOCO	3100	241500	2984	3000	141600
HINDALCO	500	1528800	470.3	450	718200
HINDUNILVR	2500	1224900	2465.15	2500	578700
ICICIBANK	1000	3735200	947.95	950	1544900
INDUSINDBK	1440	532500	1423.7	1400	471500

HIGHE	ST OPEN INTE	REST IN NIF	TY 50 - STO	CKS CE & PI	E
NIFTY 50	CE STRIKE	CE OI	CMP	PE Strike	PE OI
INFY	1500	1769600	1436.65	1400	1016000
ITC	460	5252800	442.5	440	3155200
JSWSTEEL	800	918000	773.1	750	859950
KOTAKBANK	1800	1443200	1741.95	1700	750000
LT	3000	593700	3027.1	2800	366900
LTIM	5500	62100	5308.55	5000	28800
M&M	1600	903700	1565.05	1500	684600
MARUTI	11000	257900	10620.25	10000	125400
NESTLEIND	23000	5640	22749	22500	6160
NTPC	250	4644000	239.1	240	1548000
ONGC	190	8962800	189.05	180	1278200
POWERGRID	200	3978000	200.5	200	1800000
RELIANCE	2400	3616250	2348.3	2300	1849000
SBILIFE	1340	261750	1295.4	1300	192750
SBIN	600	9544500	592.8	600	3105000
SUNPHARMA	1200	368900	1140.8	1100	221900
TATACONSUM	900	2188800	880.25	850	574200
TATAMOTORS	650	3754875	618.15	600	2207325
TATASTEEL	130	19162000	127.55	120	8486500
TCS	3600	596400	3547.7	3400	314825
TECHM	1300	996600	1232.35	1200	488400
TITAN	3300	407625	3178.6	3000	282375
ULTRACEMCO	8500	107100	8188.6	8000	61300
UPL	650	1661400	608.4	600	1086800
WIPRO	420	2722500	408.35	400	2359500

## Participant wise Change in Open Interest for Today.

FII	TODAY	PREV DAY	NET	Net 1 Day Ago	DII	TODAY	PREV DAY	NET	Net 1 Day Ago
INDEX FUT	-36431	-13829	-57279	-20848	INDEX FUT	3268	-237	-22058	-25326
INDEX CALL	30873	31255	166659	135786	INDEX CALL	0	0	0	0
INDEX PUT	34741	-22273	370475	335734	INDEX PUT	-40273	27618	107578	147851
STK FUT	-118466	4141	-144269	-25803	STK FUT	7317	-3699	-1586568	-1593885
CLIENTS	TODAY	PREV DAY	NET	Net 1 Day Ago	PRO	TODAY	PREV DAY	NET	Net 1 Day Ago
CLIENTS INDEX FUT	<b>TODAY</b> -3129	<b>PREV DAY</b> 15449	<b>NET</b> 60312	<b>Net 1 Day Ago</b> 63441	PRO INDEX FUT	<b>TODAY</b> 36292	PREV DAY -1383	<b>NET</b> 19025	Net 1 Day Ago -17267
	_			, ,	_	_			
INDEX FUT	-3129	15449	60312	63441	INDEX FUT	36292	-1383	19025	-17267

## Inference:

Sold 36,431 Lots of Index Futs, Bought 30,873 Lots of Index Calls, Bought 34,741 Lots of Index Puts, Sold 1,18,466 Lots of Stock Futs...

### **Daily Derivative Report**

29th Sept 2023

#### Disclosures:

The following Disclosures are being made in compliance with the SEBI Research Analyst Regulations 2014 (herein after referred to as the Regulations).

- 1. Axis Securities Ltd. (ASL) is a SEBI Registered Research Analyst having registration no. INH000000297. ASL, the Research Entity (RE) as defined in the Regulations, is engaged in the business of providing Stock broking services, Depository participant services & distribution of various financial products. ASL is a subsidiary company of Axis Bank Ltd. Axis Bank Ltd. is a listed public company and one of India's largest private sector bank and has its various subsidiaries engaged in businesses of Asset management, NBFC, Merchant Banking, Trusteeship, Venture Capital, Stock Broking, the details in respect of which are available on www.axisbank.com.
- 2. ASL is registered with the Securities & Exchange Board of India (SEBI) for its stock broking & Depository participant business activities and with the Association of Mutual Funds of India (AMFI) for distribution of financial products and also registered with IRDA as a corporate agent for insurance business activity.
- 3. ASL has no material adverse disciplinary history as on the date of publication of this report.
- 4. I/We, authors (Research team) and the name/s subscribed to this report, hereby certify that all of the views expressed in this research report accurately reflect my/our views about the subject issuer(s) or securities. I/We (Research Analyst) also certify that no part of my/our compensation was, is, or will be directly or indirectly related to the specific recommendation(s) or view(s) in this report. I/we or my/our relative or ASL or its Associate does not have any financial interest in the subject company. Also I/we or my/our relative or ASL or its Associates may have beneficial ownership of 1% or more in the subject company at the end of the month immediately preceding the date of publication of the Research Report. Since associates of ASL are engaged in various financial service businesses, they might have financial interests or beneficial ownership in various companies including the subject company/companies mentioned in this report. I/we or my/our relative or ASL or its associate does not have any material conflict of interest. I/we have not served as director / officer,employee, etc. in the subject company in the last 12-month period.

#### Research Team

Sr. No	Name	Designation	E-mail
1	Rajesh Palviya Technical & Derivative Analyst - (Head)  Rahil Vora Derivative Analyst		rajesh.palviya@axissecurities.in
2			rahil.vora@axissecurities.in
3	Hemang.Gor	Derivative Analyst	hemang.gor@axissecurities.in

- 5. ASL or its Associates has not received any compensation from the subject company in the past twelve months. I/We or ASL or its Associate has not been engaged in market making activity for the subject company.
- 6. In the last 12-month period ending on the last day of the month immediately preceding the date of publication of this research report, ASL or any of its associates may have:
  - i. Received compensation for investment banking, merchant banking or stock broking services or for any other services from the subject company of this research report and / or;
  - ii. Managed or co-managed public offering of the securities from the subject company of this research report and / or;
  - iii. Received compensation for products or services other than investment banking, merchant banking or stock broking services from the subject company of this research report;

ASL or any of its associates have not received compensation or other benefits from the subject company of this research report or any other third-party in connection with this report.

#### Term& Conditions:

This report has been prepared by ASL and is meant for sole use by the recipient and not for circulation. The report and information contained herein is strictly confidential and may not be altered in any way, transmitted to, copied or distributed, in part or in whole, to any other person or to the media or reproduced in any form, without prior written consent of ASL. The report is based on the facts, figures and information that are considered true, correct, reliable and accurate. The intent of this report is not recommendatory in nature. The information is obtained from publicly available media or other sources believed to be reliable. Such information has not been independently verified and no guaranty, representation of warranty, express or implied, is made as to its accuracy, completeness or correctness. All such information and opinions are subject to change without notice. The report is prepared solely for informational purpose and does not constitute an offer document or solicitation of offer to buy or sell or subscribe for securities or other financial instruments for the clients. Though disseminated to all the customers simultaneously, not all customers may receive this report at the same time. ASL will not treat recipients as customers by virtue of their receiving this report.

## **Daily Derivative Report**

29th Sept 2023

#### Disclaimer:

Nothing in this report constitutes investment, legal, accounting and tax advice or a representation that any investment or strategy is suitable or appropriate to the recipient's specific circumstances. The securities and strategies discussed and opinions expressed, if any, in this report may not be suitable for all investors, who must make their own investment decisions, based on their own investment objectives, financial positions and needs of specific recipient.

This report may not be taken in substitution for the exercise of independent judgment by any recipient. Each recipient of this report should make such investigations as it deems necessary to arrive at an independent evaluation of an investment in the securities of companies referred to in this report (including the merits and risks involved), and should consult its own advisors to determine the merits and risks of such an investment. Certain transactions, including those involving futures, options and other derivatives as well as non-investment grade securities involve substantial risk and are not suitable for all investors. ASL, its directors, analysts or employees do not take any responsibility, financial or otherwise, of the losses or the damages sustained due to the investments made or any action taken on basis of this report, including but not restricted to, fluctuation in the prices of shares and bonds, changes in the currency rates, diminution in the NAVs, reduction in the dividend or income, etc. Past performance is not necessarily a guide to future performance. Investors are advise necessarily a guide to future performance. Investors are advised to see Risk Disclosure Document to understand the risks associated before investing in the securities markets. Actual results may differ materially from those set forth in projections. Forward-looking statements are not predictions and may be subject to change without notice.

ASL and its affiliated companies, their directors and employees may; (a) from time to time, have long or short position(s) in, and buy or sell the securities of the company(ies) mentioned herein or (b) be engaged in any other transaction involving such securities or earn brokerage or other compensation or act as a market maker in the financial instruments of the company(ies) discussed herein or act as an advisor or investment banker, lender/borrower to such company(ies) or may have any other potential conflict of interests with respect to any recommendation and other related information and opinions. Each of these entities functions as a separate, distinct and independent of each other. The recipient should take this into account before interpreting this document.

ASL and / or its affiliates do and seek to do business including investment banking with companies covered in its research reports. As a result, the recipients of this report should be aware that ASL may have a potential conflict of interest that may affect the objectivity of this report. Compensation of Research Analysts is not based on any specific merchant banking, investment banking or brokerage service transactions. ASL may have issued other reports that are inconsistent with and reach different conclusion from the information presented in this report.

Neither this report nor any copy of it may be taken or transmitted into the United State (to U.S. Persons), Canada, or Japan or distributed, directly or indirectly, in the United States or Canada or distributed or redistributed in Japan or to any resident thereof. If this report is inadvertently sent or has reached any individual in such country, especially, USA, the same may be ignored and brought to the attention of the sender. This report is not directed or intended for distribution to, or use by, any person or entity who is a citizen or resident of or located in any locality, state, country or other jurisdiction, where such distribution, publication, availability or use would be contrary to law, regulation or which would subject ASL to any registration or licensing requirement within such jurisdiction. The securities described herein may or may not be eligible for sale in all jurisdictions or to certain category of investors.

The Disclosures of Interest Statement incorporated in this document is provided solely to enhance the transparency and should not be treated as endorsement of the views expressed in the report. The Company reserves the right to make modifications and alternations to this document as may be required from time to time without any prior notice. The views expressed are those of the analyst(s) and the Company may or may not subscribe to all the views expressed therein.

#### Copyright in this document vests with Axis Securities Limited.

Axis Securities Ltd, Unit No.1001, 10th Floor, Level-6, Q2 Building, Aurum, Q Parc, Plot No. 4/1, TTC, Thane – Belapur Road, Ghansoli, Navi Mumbai. – 400 710.Compliance Officer: Anand Shaha, Email: compliance.officer@axisdirect.in, Tel No: 022-42671582. SEBI-Portfolio Manager Reg. No. INP000000654



